

	10/2/20	10/9/20	10/16/20	10/23/20	10/30/20	11/6/20	11/13/20	11/20/20	11/27/20	12/4/20	12/11/20	12/18/20	12/25/20
Intrinsic Value	21942												
Current Value	27682.81												



	10/2/20	10/9/20	10/16/20	10/23/20	10/30/20	11/6/20	11/13/20	11/20/20	11/27/20	12/4/20	12/11/20	12/18/20	12/25/20
P/E Ratio - Current	26.02												
P/E Ratio - Fair Value High	18												
P/E Ratio - Fair Value Low	15												



	10/2/20	10/9/20	10/16/20	10/23/20	10/30/20	11/6/20	11/13/20	11/20/20	11/27/20	12/4/20	12/11/20	12/18/20	12/25/20
Intrinsic Value	2137												
Current Value	3348.44												



	10/2/20	10/9/20	10/16/20	10/23/20	10/30/20	11/6/20	11/13/20	11/20/20	11/27/20	12/4/20	12/11/20	12/18/20	12/25/20
P/E Ratio - Current	28.78												
P/E Ratio - Fair Value High	18												
P/E Ratio - Fair Value Low	15												